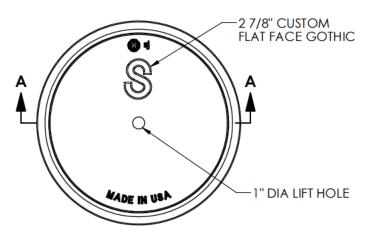
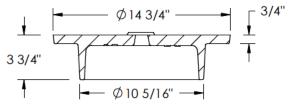
3510Z 3510C Assembly (11 1/2")



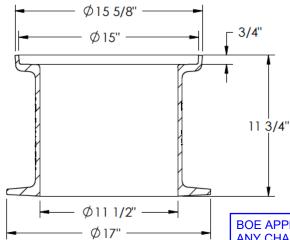


ACCESS COVER



ACCESS COVER SECTION A-A

ACCESS FRAME SECTION A-A



APPROVED
September 16, 2024
DESIGN STANDARDS & INVESTIGATIONS
BUREAU OF ENGINEERING
CITY OF LOS ANGELES

BOE APPROVAL CONDITION
ANY CHANGES IN WEIGHT, DIMENSIONS,
AND/OR SPECIFICATIONS WILL REQUIRE DSIG
REVIEW AND RE-APPROVAL

Product Number

Design Features

-Materials

Cleanout/Monument Box Frame Gray Iron (CL35B)

Cleanout/Monument Box Cover Gray Iron (CL35B)

-Design Load

Heavy Duty H20 (Traffic Loading)

-Open Area

Buried Cover

-Coating

Dipped

- √ Designates Machined Surface

-Cover Weight

48 lb

-Frame Weight

70 lb

-General Notes

(See Page #2)

Certification

-ASTM A48 S-160 -H20

- 12

-Country of Origin: USA

Major Components

00351010 00351021

Drawing Revision

5/20/2024 Designer: JIJ 07/15/2024 Revised By: JIJ

Disclaimer

Weights (lbs/kg), dimensions (inches/mm) and drawings provided for your guidance. We reserve the right to modify specifications without prior notice.

CONFIDENTIAL: This drawing is the property of EJ Group, Inc. and embodies confidential information, registered marks, patents, trade secret information, and/or know-how that is the property of EJ Group, Inc. Copyright © 2013 EJ Group, Inc. All rights reserved.

Contact

800 626 4653 ejco.com

3510Z 3510C Assembly General Notes



- 1) The access frame, cover, and cap shall be cast conforming to section 206-3 of the standard specifications. The finger holes may be drilled or blocked out prior to casting, they shall not be punched out.
- 2) The contractor, at his own option, may place either circular or square pipe wall supports as shown hereon.
- 3) Cover & frame shall be encased in concrete